RXYCQ8A

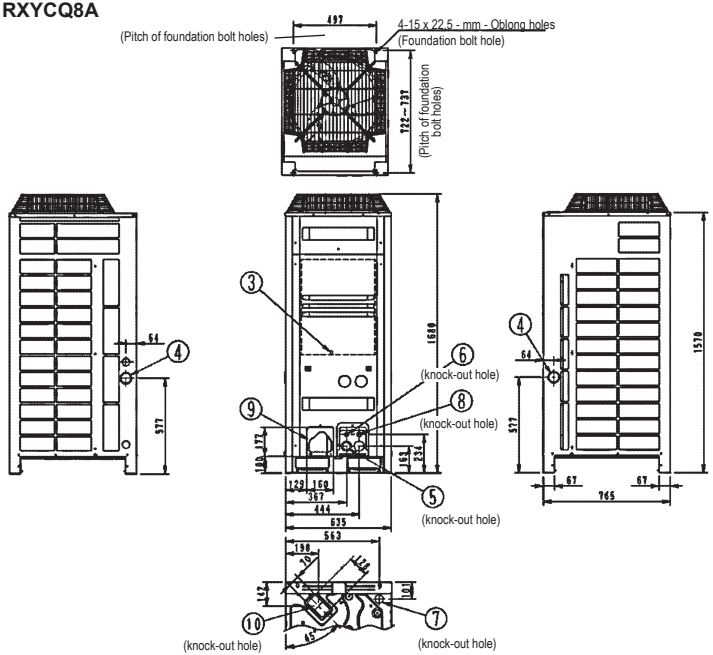

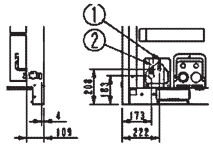

Detail for front side

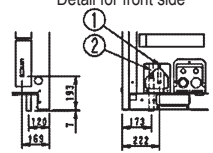

Detail for bottom side

No.	Parts name	Remarks
1	Liquid pipe connection port	ø 9.5 Brazing connection
2	Gas pipe connection port	ø 15.9 Brazing connection
3	Grounding terminal	Inside of switch box (M8)
4	Power cord routing hole (side)	ø 62
5	Power cord routing hole (front)	ø 45
6	Power cord routing hole (front)	ø 27
7	Power cord routing hole (bottom)	ø 50
8	Wire routing hole (front)	ø 27
9	Pipe routing hole (front)	
10	Pipe routing hole (bottom)	

NOTES

1. Detail for front side and detail for bottom side indicate the dimensions after fixing the attached piping.